



T2 Elite with Quicklink Adjustable Monitor Ceiling Mount

























(1 year on cylinder)

75x75mm 100x100mm



T2 Elite with Quicklink Adjustable Ceiling Mount

The T2 Elite combination series of ceiling mounts are premium hospital TV/monitor mounting solutions. The T2 Elite features revolutionary designs allowing monitor weights of up to 12.7kg to be supported whilst providing effortless, finger touch movement.

530mm (21") of vertical movement via the gas assisted arm combine with the extra horizontal movement provided by the T2 arm to yield a massive 1066mm (42") of maximum reach (including monitor). Each EMT2EQ model provides 360° rotation at the ceiling mount, 360° screen swivel and +25°/-90° tilt. The T2 Elite ceiling mounted monitor arm is ideal for hospital and dental environments.







- Free up bed head space for other equipment / services.
- · Monitor can move from landscape to portrait.
- Height and reach adjustable monitor / TV ceiling mount.
- Provides a massive 1066mm of reach and 530mm height adjustment from the mounting point.
- Gas assisted user adjustment allows repositioning by patients and clinicians alike.
- Designed to meet modern healthcare infection control standards, can be cleaned with hospital grade / chlorine based bleach cleaning solutions (Max 10,000 parts per 1,000,000).
- Used within all clinical areas including operating theatres, recovery, dental, wards etc.
- Widely used for Patient Vu / personal patient TV applications.
- Universal VESA 75mm x 75mm and 100mm x 100mm interface, supports monitors / TVs and screen based patient clinical review equipment up to 12.7kg.
- Cables route neatly through the length of the T2 and Elite arm. All
 models allow cables to route through the pole and exit at the ceiling
 plate.
- 125mm (5"),300mm (12"), 610mm (24") and 915mm (36") drop pole versions available to suit different ceiling heights.
- Optional large handle increases the ease of repositioning the attached equipment.
- Finished in light grey, medical white or black.







Specifications

1066mm
530mm
+25°/-90°
+/-180°
Landscape to portrait
Black, medical white or grey
No
No
12.7kg
3 Years (1 year on cylinder)

T +44 (0)1252 333326 **F** +44 (0)1252 330006 **E** sales@ergomounts.co.uk





Part Number EMT2EQ-C8X5-QG Description

T2 Elite LCD ceiling mount, Quicklink monitor attachment, 200mm x 200mm. 8" x 8" ceiling mount, 125mm (5") extension pole. Max monitor weight 12.7kg.

Light Grey finish.

EMT2EQ-C8X5-TB

T2 Elite LCD ceiling mount, Quicklink monitor attachment, 200mm x 200mm. 8" x 8" ceiling mount, 125mm (5") extension pole. Max monitor

weight 12.7kg. Black finish.

EMT2EQ-C8X5-MW

T2 Elite LCD ceiling mount, Quicklink swivel monitor attachment, 200mm x 200mm. 8" x 8" ceiling mount, 125mm (5") extension pole. Max monitor weight 12.7kg.

Medical white finish.

EMT2EQ-C8X12-QG

T2 Elite LCD ceiling mount, Quicklink monitor attachment, 200mm x 200mm. 8" x 8" ceiling mount, 300mm (12") extension pole. Max monitor weight 12.7kg.

Light Grey finish.

EMT2EQ-C8X12-TB

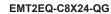
T2 Elite LCD ceiling mount, Quicklink monitor attachment, 200mm x 200mm. 8" x 8" ceiling mount, 300mm (12") extension pole. Max monitor

weight 12.7kg. Black finish.

EMT2EQ-C8X12-MW

T2 Elite LCD ceiling mount, Quicklink monitor attachment, 200mm x 200mm. 8" x 8" ceiling mount, 300mm (12") extension pole. Max monitor

weight 12.7kg. Medical white finish.



T2 Elite LCD ceiling mount, Quicklink monitor attachment, 200mm x 200mm. 8" x 8" ceiling mount, 610mm

(24") extension pole. Max monitor weight 12.7kg.

Light Grey finish.

EMT2EQ-C8X24-TB

T2 Elite LCD ceiling mount, Quicklink monitor attachment, 200mm x 200mm. 8" x 8" ceiling mount, 610mm (24") extension pole. Max monitor

weight 12.7kg. Black finish.

EMT2EQ-C8X24-MW

T2 Elite LCD ceiling mount, Quicklink monitor attachment, 200mm x

200mm. 8" x 8" ceiling mount, 610mm (24") extension pole. Max monitor

weight 12.7kg. Medical white finish.

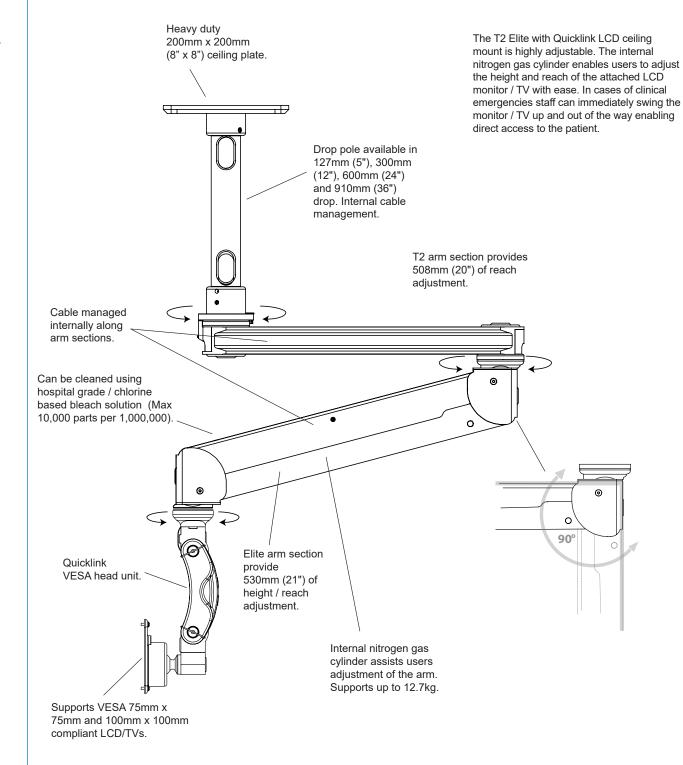




	Part Number EMT2EQ-C8X36-QG	Description T2 Elite LCD ceiling mount, Quicklink monitor attachment, 200mm x 200mm. 8" x 8" ceiling mount, 915mm (36") extension pole. Max monitor weight 12.7kg. Light Grey finish.
	EMT2EQ-C8X36-TB	T2 Elite LCD ceiling mount, Quicklink monitor attachment, 200mm x 200mm. 8" x 8" ceiling mount, 915mm (36") extension pole. Max monitor weight 12.7kg. Black finish.
	EMT2EQ-C8X36-MW	T2 Elite LCD ceiling mount, Quicklink monitor attachment, 200mm x 200mm. 8" x 8" ceiling mount, 915mm (36") extension pole. Max monitor weight 12.7kg. Medical white finish.
	EMB0500-0003-CH	Chrome finishing ring for Titan, T2 Elite and Elite Ceiling Mounts.
	EMTHBV-QG	Paralink and Quicklink large grab handle. Grey finish.
	EMTHBV-TB	Paralink and Quicklink large grab handle. Black finish.
	EMTHBV-MW	Paralink and Quicklink large grab handle. Medical white finish.
	EMTHBVB-QG	Paralink and Quicklink round grab handle. Grey finish.
	EMTHBVB-TB	Paralink and Quicklink round grab handle. Black finish.
	EMTHBVB-MW	Paralink and Quicklink round grab handle. Medical white finish.







QG

Light Grey

Finishes

MW

Medical White

T +44 (0)1252 333326 **F** +44 (0)1252 330006 **E** sales@ergomounts.co.uk



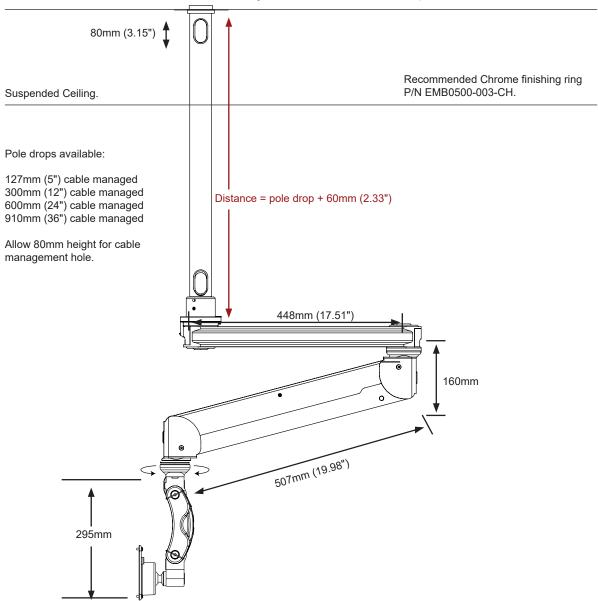
TB

Black

EMT2EQ LCD Ceiling Mount



Ceiling or braced UniStrut with wooden patress.



The specifying guide above is designed to assist in determining the most appropriate length of pole drop. The EMT2EQ LCD ceiling mount is suitable for use within many medical based environments including OR theatres, EPRS, and ward based patient use and therefore it's not possible to provide a single recommended height due to the varying nature of each application.

Should you require assistance in specifying the correct pole drop for your required application / environment then please contact:

01252 333326.





ErgoMounts Limited

Unit 10 Pegasus Court North Lane Aldershot Hampshire GU12 4QP United Kingdom

T +44 (0)1252 333326 F +44 (0)1252 330006